17646

### SOLARGRIPZ FOR ROLLED SEAM ROOFS





A DIVISION OF QUICKSCREWS INTERNATIONAL CORP

# **TABLE OF CONTENTS**

- SPEC SHEET

  QTY & MEASUREMENT INFORMATION
- 4 UL CERTIFICATION PROOF OF UL CERTIFICATION
- 6 INSTALLATION INSTRUCTIONS
  STEP-BY-STEP-INSTALLATION GUIDE

# **SPEC SHEET**

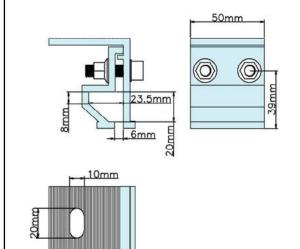
Part #	Box Quantity		
17646	48 Clamps		
17647	1 Clamp		

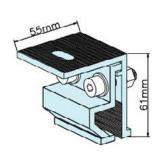


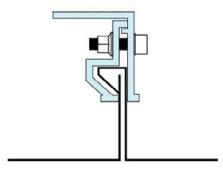


### Includes:

- 2 Each-5/16-18x1-1/4' Socket Head Cap Screws 18-8 S/S
- 2 Each-5/16-18 Hex Nuts 18-8 S/S
- 4 Each-5/16 SAE Flat Washer 18-8 S/S
- 2 Each-5/16 Split Lock Washer 18-8 S/S







Technical requirement: The dimensions of the hooks are in accordance with the drawings.

Surface smooth, without burr.

Baiting tolerance	± 2 mm	Material:	Aluminum 6063T6	Mapper:	ii.
Hole tolerance	± 0.5 mm				
Hole distance tolerance	± 0.5 mm	Date:	2016. 11. 12	Auditor:	,
Form tolerance	±2 mm				
Thicknessness tolerance	± 0.1 mm				
Angle tolerance	± 1° mm				

## **UL CERTIFICATION**

### CERTIFICATE OF COMPLIANCE

Certificate Number

E493748

Report Reference

E493748-20170817

Date

2023-April-07

Issued to:

QuickBOLT a Division of Quickscrews International Corp

5830 Las Positas Rd Livermore CA, 94551 US

This is to certify that representative samples of

MOUNTING SYSTEMS, MOUNTING DEVICES, CLAMPING

DEVICES AND GROUND LUGS FOR USE WITH

PHOTOVOLTAIC MODULES AND PANELS - COMPONENT

See Addendum Page for Product Designation(s).

Have been evaluated by UL in accordance with the component requirements in the Standard(s) indicated on this Certificate. UL Recognized components are incomplete in certain constructional features or restricted in performance capabilities and are intended for installation in complete equipment submitted for investigation to UL LLC.

Standard(s) for Safety:

UL 2703, Mounting systems, mounting devices,

clamping/retention devices, and ground lugs for use with flat-

plate photovoltaic modules and panels-.

Additional Information:

See the UL Online Certifications Directory at

https://iq.ulprospector.com for additional information

This Certificate of Compliance indicates that representative samples of the product described in the certification report have met the requirements for UL certification. It does not provide authorization to apply the UL Recognized Component Mark. Only the Authorization Page that references the Follow-Up Services Procedure for ongoing surveillance provides authorization to apply the UL Mark.

Only those products bearing the UL Recognized Component Mark should be considered as being UL Certified and covered under UL's Follow-Up Services.

Look for the UL Recognized Component Mark on the product.

Debrah Jenning Course

Deborah Jennings-Conner, VP Regulatory Services

UL LLC

Any information and documentation involving UL Mark services are provided on behalf of UL LLC (UL) or any authorized licensee of UL. For questions, please contact a local UL Customer Service Representative at <a href="https://ul.com/aboutul/locations/">https://ul.com/aboutul/locations/</a>

**U** 

### CERTIFICATE OF COMPLIANCE

Certificate Number

E493748

Report Reference

E493748-20170817

Date

2023-April-07

This is to certify that representative samples of the product as specified on this certificate were tested according to the current UL requirements

#### Models:

USR - Component, Roof Mounting Hook Units, Models 15891 15893 15987 16000 16317 16318 16319 16320 16988 16990 16991 16993 17508 17509 17510 17511 17512 17513 17514 17515 17516 17517 17518 17519 17520 17521 17522 17523 17524 17525 17526 17527 17536 17537 17538 17539 17540 17541 17542 17543 17544 17545 17546 17547 17548 17549 17550 17551 17552 17553 17554 17555 17556 17558 17559 17560 17566 17567 17568 17569 17570 17571 17572 17573 17574 17575 17576 17577 17578 17579 17580 17585 17586 17587 17588 17589 17592 17596 17597 17598 17599 17600 17601 17606 17607 17608 17609 17610 17611 17612 17613 17614 17615 17616 17617 17618 17620 17621 17622 17623 17624 17625 17626 17627 17628 17629 17630 17631 17632 17633 17636 17637 17638 17639 17640 17641 17642 17643 17646 17647 17648 17649 17650 17651 17652 17653 17654 17659 17664 17667 17669 17670 17671 17672 17673 17678 17679 17680 17681 17686 17687 17688 17689 17700 17701 17702 17703 17704 17705 17706 17707 17708 17709 17710 17711 17712 17717 17718 17750 17751 17752 17753 17759 15891-10 15891BLK-10 15987A 15987B 17667SS 17672SS 17680SS 17688SS 17713SS 17720 17721SS 17723 17724SS 17726 17727SS 17729 17730SS 15894SS 15891SS 15987BSS 17660 17661 17662 17663 17747 17748



Celoah Leuning - Corne

UL LL

Any information and documentation involving UL Mark services are provided on behalf of UL LLC (UL) or any authorized licensee of UL. For questions, please contact a local UL Customer Service Representative at http://ul.com/aboutul/locations/



# **INSTALL INSTRUCTIONS**









#### **RECOMMENDED MATERIALS**

- No. 13 Wrench
- Hex Key (for 5/16" x 1-1/4" Hex Cap Screws)

#### **INSTALLATION INSTRUCTIONS**

- 1. Place the SolarGripz according to the design of your array.
- 2. Tighten the SolarGripz.
- 3. Use the Hex Key & Wrench to secure the SolarGripz on to the roof.

#### **TORQUE REQUIREMENTS**

5/16-18 Bolt requires 6 minimum torque ft-lb

